Our Related Journals

- 01. International Journal of Research in Pharmacy and Pharmaceutical Sciences
- 02. International Journal of Pharmaceutical Science and Research
- 03. Journal of Pharmacognosy and Phytochemistry
- 04. The Pharma Innovation
- 05. Journal of Medicinal Plants Studies

- 06. International Journal of Entomology Research
 07. International Journal of Zoology Studies
 08. Journal of Entomology and Zoology Studies (Thomson Reuters)
- 09. International Journal of Herbal Medicine
- 10. International Journal of Botany Studies
- 11. International Journal of Biology Research
- 12. International Journal of Chemical Studies
- 13. European Journal of Biotechnology and Bioscience
- 15. International Journal of Food Science and Nutrition

- 16. International Journal of Fauna and Biological Studies 17. International Journal of Fisheries and Aquatic Studies 18. International Journal of Mosquito Research (Thomson Reuters)
- 19. International Journal of Research in Advanced Engineering and Technology
- 21. International Journal of Commerce and Management Research
- 22. International Journal of Medical and Health Research
- 23. International Journal of Medicine Research
- 24. International Journal of Applied Dental Sciences
- 25. International Journal of Orthopedics Sciences
- 26. International Journal of Physical Education, Sports and Health
- 27. International Journal of Physiology, Nutrition and Physical Education 28. International Journal of Home Science

- 30. International Journal of Academic Research and Development
- 32. International Journal of Advanced Science and Research
- 33. International Journal of Advanced Scientific Research
- 34. International Journal of Advanced Education and Research
- 36. International Journal of Advanced Educational Research
- 37. International Journal of Applied Research 38. National Journal of Multidisciplinary Research and Development 39. National Journal of Advanced Research

- 42. International Journal of Hindi Research
- 43. International Journal of Sanskrit Research
- 44. International Journal of Statistics and Applied Mathematics
- 45. International Journal of Kannada Research
- 46. International Journal of Veterinary Sciences and Animal Husbandry
- 47. International Journal of Jyotish Research 48. International Journal of Yogic, Human Movement and Sports Sciences 49. International Journal of Yoga, Physiotherapy and Physical Education
- 50. National Journal of Clinical Orthopaedics

- : www.thepharmajournal.com : www.plantsjournal.com

- www.florajournal.com
- : www.botanyjournals.com
- : www.biologyjournal.in
- : www.chemijournal.com

- : www.foodsciencejournal.com
- ; www.faunajournal.com : www.fisheriesjournal.com : www.dipterajournal.com

- : www.medicalsciencejournal.com
- : www.medicinesjournal.com

- : www.kheljournal.com

- : www.journalofsports.com : www.homesciencejournal.com

- : www.advancedjournal.com
- : www.allsciencejournal.com
- : www.allscientificjournal.com
- : www.alleducationiournal.com

- : www.englishjournals.com
- : www.hindijournal.com : www.anantaajournal.com
- : www.mathsjournal.com

- : www.jyotishajournal.com : www.theyogicjournal.com

Published **AkiNik Publications**

169, C-11, Sector-3, Rohini, Delhi-110085 Toll Free No.: 18001234070 Mob.: +91-9711224068

JOURNAL OF MEDICINAL PLANTS STUDIES

(ONLINE ISSN: 2320-3862, PRINT ISSN: 2394-0530, NAAS RATING: 3.53)

Indexed Journal Refereed Journal Peer Reviewed Journal

VOLUME-5 NUMBER-1 JAN-FEB 2017



Log In Create An Account Submit Your Articles



Search Advance Search

Impact Factor: RJIF: 5.69





JOURNAL CODES

INDEXED IN

Online ISSN: 2320-3862

Print ISSN: 2394-0530

Abbreviation: J. Med. Plants Stud.

ISSUE MENU

Past Issue

Coming Issue

SIDEBAR MENU

Home

Editorial Board


Instructions

Archives

Abstracting and Indexing

Contact Us

VISITOR COUNTER



INDEXING AND ABSTRACTING



Journal of Medicinal Plants Studies

Volume 5 Issue 2 Part A (2017)

NAAS Rating: 3.53 NEW

S. No.	Title and Authors Name					
1	Traditional herbal medicines for the treatment of snake bite and scorpion sting by the Paliyar's tribes of Sathuragiri hills					
	K Aadhan and SP Anand	India				
	[ABSTRACT] [PDF (271K)]					
	J. Med. Plants. Stud., Pages: 01-05 24 Views 21 Downloads					
2	Analgesic and non-ulcerogenic activities of the aqueous extract of the aerial parts of <i>Eremomastax speciosa</i> Hochst (Acanthaceae) in mice					
	Mezui Christophe, Tchinda Fokoua Serges Herve, Amang Andre Perfusion, Malepa Meda Ginette Blanche and Tan Paul	Cameroor				
	[ABSTRACT] [PDF (305K)]					
	J. Med. Plants. Stud., Pages: 06-10 6 Views 5 Downloads					
3	Diversity of ethno-medicinal plant: A case study of Bageshwar district Uttarakhand					
	aveen Chandra Pandey, Deepika Bhatt, Deepshikha Arya, Neha Chopra, Brij Mohan Upreti, G C Joshi and alit M Tewari					
	[ABSTRACT] [PDF (977K)]					
	J. Med. Plants. Stud., Pages: 11-24 5 Views 2 Downloads					
4	Comparative standardization study of two marketed Ayurvedic formulations of Hingwashtak Churna					
	Kute Vaishali, M Shruti, Mavoori Praharsha, Machiraju Jagadeeswari and Lakkaraju Mounika	India				
	[ABSTRACT] [PDF (238K)]	india				
	J. Med. Plants. Stud., Pages: 25-28 4 Views 3 Downloads					
5	Botanical and phytochemical constituents of several medicinal plants from mount Klabat north Minahasa					
	Eva Nonke Sherly Kaunang and Mokosuli Yermia Semuel					
	[ABSTRACT] [PDF (280K)]	Indonesia				
	J. Med. Plants. Stud., Pages: 29-35 6 Views 4 Downloads					
6	Comparison of intensity and percolation of traditional knowledge of <i>Calotropis procera</i> and <i>Calotropis gigantea</i> in rural area of Kurukshetra district, Haryana- A survey					
	Savita Rani, Gajendra Singh and Neelu Sood	India				
	[ABSTRACT] [PDF (272K)]					
	J. Med. Plants. Stud., Pages: 36-38 10 Views 7 Downloads					
7	Medicinal plants used for treatment of diabetes by traditional practitioners in the markets of Abidjan district in Côte d'Ivoire					
	Konkon NG, Ouatara D, Kpan WB and Kouakou TH	Côte				
	[ABSTRACT] [PDF (770K)]	d'Ivoire				

8	Types and availability of ayurvedic medicine in selected areas of Dhaka city, Bangladesh	
	Meher Nowrose, BM Rabiul Islam, Mohammad Abu Bin Nyeem, Mohammad Nurruzzaman, Md. Ismail Hossain and Jesmin Akhter	Banglades
	[ABSTRACT] [PDF (303K)]	
	J. Med. Plants. Stud., Pages: 49-53 3 Views 2 Downloads	
9	The antibacterial and synergistic potential of some Palestinian plant extracts against multidrug resistant Staphylococcus aureus	
	Tarek A El-Bashiti, Emad Abou Elkhair and Wesam S Abu Draz	Palestine
	[ABSTRACT] [PDF (671K)]	
	J. Med. Plants. Stud., Pages: 54-65 6 Views 5 Downloads	



Copyright © 2013 - 2017 All Rights Reserved. WWW.PLANTSJOURNAL.COM





Journal of Medicinal Plants Studies

Volume 5 Issue 2 Part A (2017)

S. No.	Title and Authors Name	Country
1	Traditional herbal medicines for the treatment of snake bite and scorpion sting by the Paliyar's tribes of Sathuragiri hills	
	K Aadhan and SP Anand	T 1'
	[ABSTRACT] [PDF (271K)]	India
	J. Med. Plants. Stud., Pages: 01-05 171 Views 99 Downloads	
2	Analgesic and non-ulcerogenic activities of the aqueous extract of the aerial parts of <i>Eremomastax speciosa</i> Hochst (Acanthaceae) in mice	
	Mezui Christophe, Tchinda Fokoua Serges Herve, Amang Andre Perfusion, Malepa Meda Ginette Blanche and Tan Paul [ABSTRACT] [PDF (305K)]	Cameroon
	J. Med. Plants. Stud., Pages: 06-10 86 Views 35 Downloads	
3	Diversity of ethno-medicinal plant: A case study of Bageshwar district Uttarakhand	
	Naveen Chandra Pandey, Deepika Bhatt, Deepshikha Arya, Neha Chopra, Brij Mohan Upreti, G. C. Joshi and Lalit M. Tewari	T 1"
	[ABSTRACT] [PDF (919K)]	India
	J. Med. Plants. Stud., Pages: 11-24 106 Views 42 Downloads	
4	Comparative standardization study of two marketed Ayurvedic formulations of Hingwashtak Churna	
	Kute Vaishali, M Shruti, Mavoori Praharsha, Machiraju Jagadeeswari and Lakkaraju Mounika	
	[ABSTRACT] [PDF (238K)]	India
	J. Med. Plants. Stud., Pages: 25-28 76 Views 19 Downloads	
5	Botanical and phytochemical constituents of several medicinal plants from mount Klabat north Minahasa	
	Eva Nonke Sherly Kaunang and Mokosuli Yermia Semuel	
	[ABSTRACT] [PDF (280K)]	Indonesia
	J. Med. Plants. Stud., Pages: 29-35 75 Views 20 Downloads	
6	Comparison of intensity and percolation of traditional knowledge of <i>Calotropis procera</i> and <i>Calotropis gigantea</i> in rural area of Kurukshetra district, Haryana- A survey	
	Savita Rani, Gajendra Singh and Neelu Sood	
	[ABSTRACT] [PDF (272K)]	India
	J. Med. Plants. Stud., Pages: 36-38 68 Views 19 Downloads	
7	Medicinal plants used for treatment of diabetes by traditional practitioners in the markets of Abidjan district in Côte d'Ivoire	
	Konkon NG, Ouatara D, Kpan WB and Kouakou TH	Côte
	[ABSTRACT] [PDF (770K)]	d'Ivoire
	J. Med. Plants. Stud., Pages: 39-48 94 Views 34 Downloads	

8	Types and availability of ayurvedic medicine in selected areas of Dhaka city, Bangladesh	
	Meher Nowrose, BM Rabiul Islam, Mohammad Abu Bin Nyeem, Mohammad Nurruzzaman, Md. Ismail Hossain and Jesmin Akhter	
	[ABSTRACT] [PDF (303K)]	Bangladesh
	J. Med. Plants. Stud., Pages: 49-53 70 Views 17 Downloads	
9	The antibacterial and synergistic potential of some Palestinian plant extracts against multidrug resistant Staphylococcus aureus	
	Tarek A El-Bashiti, Emad Abou Elkhair and Wesam S Abu Draz	
	[ABSTRACT] [PDF (671K)]	Palestine
	J. Med. Plants. Stud., Pages: 54-65 92 Views 32 Downloads	
10	Study of climatology of area of Vindhyan region (M.P.) for wild pteridophytes	
	Anamika Pathak, Naveen Gaurav, Anoop Singh, Arun Kumar and AP Singh	
	[ABSTRACT] [PDF (259K)]	India
	J. Med. Plants. Stud., Pages: 66-70 87 Views 22 Downloads	

Journal of Medicinal Plants Studies Editorial Board

Editor-in-Chief

Dr. Ramesh Kumar (M.S., Ph.D)

Dept. of Botany, Kumaun University, India

Email: info@plantsjournal.com

Senior Advisor

Prof. Dr Anant Hards (M.Pharm, D.B.M)

Indian Pharma Guidance Academy, 52, Madhav Nagar, Nagpur, Maharashtra, India

Email: profaphardas@rediffmail.com

Tel: 9422806988 Advisory Board

Prof. Mohamad Houssam Al Balkhi

Department of Pharmacognosy and Medical PlantsUniversity of Damascus, Damascus Syria

Dr. K.V. George (M.Sc, M.Ed; Ph.D)

Associate Professor and Head of the Dept. of Botany (Research Guide, School of Environmental Sciences M.G. University) C.M.S. College, Kottayam

Associate Editors



Dr. K.S. Nagesh (M.Sc., Ph.D.)

Lecturer

Govt. PU College, Basavapatna, Arkalgud Taluk, Karnataka, India



Dr. Anurag Singh (M.Sc., M.Ed., Ph.D, PGDRD, PGDCA)

Institute of Medical Sciences, Banaras Hindu University, Varanasi, India



Dr. Vijay Deorao Gulkari (M. Pharm. Ph.D.)

Associate Professor

Department of Pharmacognosy and Phytochemistry, Priyadarshini J. L. College Of Pharmacy, Nagpur, India **Tel:** 8806566555



Dr. Fahmy Abd El-Rahman Sadek Hassan

MS PhD

 $Associate\ Professor\ of\ Ornamental\ plants Faculty\ of\ Agriculture Tanta\ University,\ Egypt E-mail:\ fahmy_hssn@yahoo.com,\ Tel:\\ +966508152377$



Dr. Abdolhassan Kazemi (M.Sc., MSPH, Ph.D.)

Professor and Senior Lecturer

Prof. A. Kazemi, Medical Ethics, Dept. School of Medicine, Tabriz University of Medical Sciences, Tabriz, Iran **Tel:** +984133373745



Dr. Rizwan Shabir (M.Sc., Ph.D)

Islamic University of Madinah, Saudi Arabia



Dr. Mohd Amin Mir (Ph.D)
Dean of Sciences
R and D division. Uttaranchal College of Science and technology. Dehradun, UK, India
Tel: 9897635334



Dr. Daryush Talei (M.Sc., Ph.D)

Medicinal Plant Research Center, Shahed University, Tehran



Dr. Manzoor Hussain (Ph.D)

Professor and Chairman

Department of Botany, Hazara University, Mansehra, Khyber, Pakhtunkhwa, Pakistan

Tel: +920997414152



 $\textbf{Dr. Devendra Kumar Patel} \; (M.Sc., Ph.D)$

Assistant Professor

Rural Technology Department, Guru Ghasidas Vishwavidyalaya, Bilaspur, Chhattisgarh, India.



Dr. Sultan Akhtarul Iman Choudhury (M.Sc(App.Bot.& Biotechnology), Ph.D(Biotechnology))

Associate Professor

Hod, Department of Botany & In-Charge, Hod, Department of Biotechnology, Dimoria College (Under Gauhati University), Khetri, Kamrup (Metro), Pin: 782403, Guwahati, Assam, India



Dr. A.H.M. Mahbubur Rahman (M.Sc., M.Phil, Ph.D)

Associete Professor

Department of Botany, Rajshahi University, Rajshahi-6205, Bangladesh.



Dr. Siva Rami Reddy . E (BHMS, MD, Ph.D)

Assoicated Professor and PG Guide

8-12-146, Vidya Nagar, Allagadda, Kurnool(Dist.), Andhra Pradesh PIN: 518543, India

Dr. Kalpana Dhimant Dhuri-Shah (B.A.M.S., M.D.)

Associete Professor

BYL Nair Ch. Hospital & T. N. Medical College, Mumbai, India.

Munan Shaik (Ph.D)

Research Fellow

Boston Children's Hospital, Harvard Medical School Center for Life Science 3 Blackfan Circle, Boston, MA 02115

Dr. C. Babou (M.Sc. (Agri.), PhD. P.G.D.C.A., M.L.I.S.)

Scientist (Agronomy)

Central Coffee Research Institute, Coffee Research Station, Coffee Board, Govt. of India.



Dr. Yogesh Kumar (B.V.Sc. & A.H., M.V.Sc., N.E.T.)

Veterinary Medical Officer

Department Of Animal Husbandry, Government Of Rajasthan (India)



Assistant Professor (Environmental Science)

Adhiparashakthi College of Engineering, G.B. Nagar, Kalavai, Vellore District, Tamil Nadu, India.



Dr. Mohammad Javed Ansari (Ph.D)

Assistant Professor

Department of Plant Protection, College of Food and Agriculture Sciences, King Saud University Riyadh, Saudi Arabia



Prof. Dr. Ayub Khan (Ph.D., M.Sc., B.Sc.)

Assistant Professor

Department of Agricultural Sciences (Agronomy) University of Haripur, Off Hattar Road, Post Code /zip code 22620, District Haripur, Khyber Pakhtunkhwa, Pakistan.

Tel: +92300-9056536



Pragnyashree Mishra (Ph.D)

Assistant Professor

Department of Floriculture & Landscaping, College of Horticulture, Orissa University of Agriculture & Technology, Bhubaneswar, Odisha, India



Dr. J. Shankaraswamy (Ph.D)

Assistant professor (Post Harvest Technology)

Amity International Center for Post harvest Technology and Cold Chain Management, Amity University UP, Noida, Sector-125, 201313, India



Dr. Shah Masaud Khan (Ph.D., M.Sc.)

Assistant Professor (BPS-19) (Horticulture)

 $Department\ of\ Agricultural\ Sciences,\ Hazara\ University\ Haripur\ Campus,\ Khyber\ Pakhtukhwa,\ Pakistan.$

Email: masaudkhan@uoh.edu.pk



Manindra Mohan (Ph.D)

Scientific Officer

Uttarakhand Council for Biotechnology (UCB) Biotech Bhavan, Haldi- 263146, Pantnagar U.S. Nagar, Uttarakhand, India



Dr. Arpita Banerjee (M.Sc.(Botany), B.Ed, Ph.D.)

Assistant Professor of Botany

Bankura Christian College, P.O. + Dist.-Bankura, Pin.-722101, West Bengal, India.

Tel: 9434238314



Dr. Arijit Sinhababu (M.Sc.(Botany), Ph.D., F.S.E.Sc., F.I.S.E.C.)

Assistant Professor

Department of Botany, Bankura Christian College, P.O. + Dist.- Bankura, West Bengal, India.

Tel: -919434652727



Asstt. Professor & Head Deptt. of botany Dr. RML degree college (C.S.J.M. University) Hardoi up 241001 india

Email: drkkb94@gmail.com

Tel: 9415562173

Dr. Farhad Mirzaei (Ph.D)

Animal Production and Management Research Department, Animal Sciences Research Institute, Rajaishahr Crossroad, P.O. Box: 31585-1483, Tehran Province, Karaj, Iran.

Email: f_mirzaei@asri.ir **Tel:** 0098(26)34430010-14

Dr. Mohammad Israil Ansari (Ph.D)

Professor

Amity Institute of Biotechnology, Amity University Uttar Pradesh, Lucknow – 226 028, India.

Email: ansari_mi@hotmail.com

Tel: 9839541698

Dr. A.H.M. Mahbubur Rahman (Ph.D)

Associate Professor

Department of Botany, Rajshahi University, Rajshahi-6205, Bangladesh

Email: ahmmahbubur_rahman@yahoo.com

Tel: +880 721 7111118

Dr. Snehangsu Sinha

Research Assistant

PHFI funded project, Dept. of VPH, C.V.Sc. Khanapara

Email: drsnehangsusinha@gmail.com

Tel: 09435164354



Dr. Amit Tomar (M.Sc. Botany, Ph.D., F.L.S. London, D.Sc.) Assistant Professor

Department of Botany, Meerut College Meerut (U.P.) India

Tel: 09456204541 Assistant Editor



T. Janaki (M.Sc., (Bot), M.Sc., (Micro), B.Ed., M.Phil, (Bot) Ph.D., (Bot)) Department of Botany KMCPGS, Lawspet. Puducherry-605 008. **Tel:** +91-9791802927, +91-9944301431



Rehman Ullah Khan (Ph.D)
Teacher
Department of Botany UST, Bannu, Pakistan
Tel: +92-3322247248



Shivendu Pratap Singh Solanki (M.Sc.(Horticulture) Fruit Science) Junior Research fellow (Student) Department Of Fruit Science, Dr. YS Parmar Uhf, Nauni, Solan (HP)-173230, India



Dr. Vijayan (Ph.D)
Assistant professor
PG and Research Department of Botany Bishop Heber College Tiruchirappalli - 620017, India



Abhijeet Rajaram Kasarkar (M.Sc., B.Ed., Ph.D) Assistant Professer Department of Botany, Vivekanand College, Tarabai Park, Kolhapur, State : Maharashtra, India -416003

Journal of Medicinal Plants Studies Indexing and Abstracting

Journal of Medicinal Plants Studies is indexed in following database.

0	Georgetown University Library, United States
0	Max Perutz Library, Austria
0	University Library of Regensburg, Germany
0	The Hamburg State and University Library, Germany
0	Library of Clausthal University of Technology, Germany
0	University of Applied Sciences and Arts, Germany
0	University of the Saarland, Saarbrücken, Germany
0	Universe Digital Library Sdn Bhd, Kuala Lumpur, Malaysia
0	Instituto de Biotecnología /UNAM, Cuernavaca, Morelos, Mexico
0	Geneva Foundation for Medical Education and Research, Switzerland
0	Hospital Universitario la Paz, Madrid, Spain
0	Servicio De Salud, Spain
0	Del Principado De Asturias, Spain
0	Electronic Journals Library, Germany
0	Index Copernicus International, Poland
0	Ulrich's International Periodical Directory, United States
0	ProQuest, United Kingdom
0	NewJour, United States
0	Academic Resources
0	Libraries Directory
0	Search Engines: Google Search, Ask, Yahoo Search, AOL, Altavista, Bing (All Main Search Engines
0	Google Scholar
0	Pdf Search Engines: ebookbrowse, search-ebooks.eu, findpdfbooks, ebookfreetoday
0	Copyright Protection: CopyScape
0	Microsoft Academic Search, United States

Dahlgren Memorial Library, Washington D.C.

0

- PubsHub, United States 0
- Chemical Abstracts Service (CAS), United States 0
- getCITED 0
- Genamics
- Scribd
- Academic Index 0
- CiteSeer 0



ICI Journals Master List 2014

Index Copernicus Search Articles

<u>Log in</u> to international indexing database ICI Journals Master List

Register journal

in an international indexing database ICI Journals Master List

ICI Expertise
Order ICI Expertise prepared especially for your Journal and get to know how to improve

<u>Home</u> ⇒ Journal passport ⇒

Journal of Medicinal Plants Studies [J. Med. Plants Stud.]

ISSN: 2394-0530

ICV 2015: 70.52

Area:

No historical ratings

Print version: ves

Electronic version: yes

The journal is indexed in:

Google Scholar, ZBD

Basic information

Main title [English]

English title

Abbreviated title

ISSN

URL

Journal of Medicinal Plants Studies

Journal of Medicinal Plants Studies

J. Med Plants Stud

2394-0530

http://www.plantsjournal.com

India 🌉



ISSN (E): 2320-3862 ISSN (P): 2394-0530 NAAS Rating 2017: 3.53 JMPS 2017; 5(2): 29-35 © 2017 JMPS Received: 05-01-2017 Accepted: 06-02-2017

Eva Nonke Sherly Kaunang Department of Biology, Faculty of Mathematics and Science, State University of Manado

Mokosuli Yermia Semuel Laboratory of Bioactivity and Molecular Biology, Faculty of Mathematics and Science, State University of Manado

Botanical and phytochemical constituents of several medicinal plants from mount Klabat north Minahasa

Eva Nonke Sherly Kaunang and Mokosuli Yermia Semuel

Abstract

Medicinal plants are of great importance to the health of individuals and communities. The research has been done to examine the constituents of phytochemical and botanical characteristics of medicinal plants, ethnomedical surrounding mount Klabat, North Minahasa. The results of this study has found alkaloids, tannins, saponins, steroid, terpenoid and flavonoids as phytochemical constituents in 38 medicinal plants belonging to different families when they were compared and characterised. Part of the plant used for ethnomedicinal were: leaves, root, bark, fruit, seeds, pith and the whole plant parts as well. Tree and herbasius were the dominant habitus of medicinal plants. It was also revealed that stewing and ointment were the ethnomedicine general mode of use by the communities. The tested medicinal plants were also used to treat 16 types of diseases in the local communities.

Keywords: Medicinal plants, mount Klabat, botanical, phytochemical constituents

1. Introduction

Sulawesi Island is located in Zone Wallacea has high endeminitas level of flora and fauna. North Sulawesi is at the head of the island of Sulawesi, facing the Philippines and the Pacific Ocean. For generations, ethnic of Minahasa utilize local knowledge of medicinal plants. Knowledge and utilization of medicinal plants passed down from generation to generation. Some endemic plants that are used as a medicinal plant is *Ficus minahassae*, *Aglaia minahassae*, *Lansium minahassae*, *Arec Vistaria*, *Mangostana indica* (Simbala, 2007). Minahasa ethnic community until today still retain the use of medicinal plants for treating various diseases such as Cancer, Diabetes, Gout, Anti-infective, etc. (Mamahani et al, 2016). Several studies medicinal plant extracts from Minahasa among others, the activity of antioxidant and anticancer extracts stem Lansium domesticum (Mokosuli, 2008), the activity of antihiperlipidemia extract gedi red stem (Sumampouw et. al. 2014) and Activities hepatoprotective combination of VCO and Mengkudu (Repi, et . al. 2013).

Klabat is the highest mountain in North Sulawesi with tropical forests, and adjacent to a residential area. In addition, the recorded history of the surrounding area Minahasans mountain Klabat an early settlement in the land area of North Sulawesi. Thus North Minahasa community has known medicinal plants long ago. Klabat forest is one of the protected forest area, as the habitat of various species endemic (Kauditan, 2009). Previous research that has been conducted found 54 plant species, including the 34 families. There are many potential medicinal plant species which have not been studied and is not known scientific name. This study aims to gain constituents phytochemical and botanical characteristics, the use of medicinal plants in the villages around the mountain Klabat North Minahasa

2. Materials and methods

2.1 Location and time of research

The research was conducted in 12 villages. Six villages located in the district Dimembe, three villages in the district Airmadidi and three villages in the district Kauditan, North Minahasa, North Sulawesi Province, Indonesia. Research carried out for six months.

2.2 Equipment and Materials

Samples of plants, among others, stems and roots or whole plants. Materials used include: a sample bag, label, ethanol, n-hexane, reagents wagner, perekasi dragendorf, reagent meyer,

Correspondence
Eva Nonke Sherly Kaunang
Department of Biology, Faculty
of Mathematics and Science,
State University of Manado

HCl, sulfuric acid, chloroform, FeCl₃. Tools used include: Phyrex glasswares, blender, Carl Zeis Stereomicroscop EVO 40, digital microscope hirox 3-D, totary evaporator Heidolp, Spectrophotometer UV - Vis Parkin Elmer, eppendorf centrifuge, digital cameras, stationery and logbooks.

2.3 Study of Etnomedical Plants

Identification of plant speciesis done by the local name derived from observations and in terviews with local people, the results are the nidentified scientific name. Unknownplant species scientific name were identified n the Laboratory of Biological Science, Faculty of Mathematic and Natural Science, State University of Manado. Ethno-directed sampling method of data collection of medicinal plant materials based on knowledge of a community was used in this study. According to Friedberg (1993), one of the approaches that are considered morecanreveal the system of public knowledge about medicinal plants, ways of treatment, the use of techniques of medicinal plantsand other as pectsrelated to public healthisethno-science approach. Ethnodirected sampling method has several advantages in the study of medicinal plants. This approachis suitableto apply in Indonesia, because Indonesiahas a richbio diversity and culture are quitehigh.

2.4 Extraction process

Extractions were performed by masserating the plants samples with ethanol (1:4 w/b) for 48 hours, followed by filtration with filter papers. Filtrates were then evaporated using Heidopl rotary evaporator in 45°C, 50 rpm, as described by Harborne (1996).

2.5 Phytochemical screening

Chemical tests were carried out on the methanol extract and on the powdered specimens using standard procedures to identify the constituents as described by Harborne (1996) with some modifications.

- **2.5.1 Test for alkaloids:** For the purpose of phytochemical analysis of the selected plants, 0.2 g of the selected plant samples were added in each test tube and 3 ml of hexane were mixed in it, shaken well and filtered. Then took 5 ml of 2% HCl and poured in a test tube having the mixture of plant extract and hexane. Heated the test tube having the mixture, filtered it and poured few drops of picric acid in a mixture. Formation of yellow color precipitate indicates the presence of alkaloids.
- **2.5.2 Test for tannins:** About 0.5 g of the dried powdered samples was boiled in 20 ml of water in a test tube and then filtered. A few drops of 0.1% ferric chloride was added and observed for browrish green or a blue-black colouration.
- **2.5.3 Test for saponin:** About 2 g of the powdered sample was boiled in 20 ml of distilled water in a water bath and filtered. 10ml of the filtrate was mixed with 5 ml of distilled water and shaken vigorously for a stable persistent froth. The frothing was mixed with 3 drops of olive oil and shaken vigorously, then observed for the formation of emulsion.
- **2.5.4 Test for flavonoids:** Three methods were used to determine the presence of flavonoids in the plant sample (Sofowara, 1993; Harbrone, 1973). 5 ml of dilute ammonia solution were added to a portion of the aqueous filtrate of each plant extract followed by addition of concentrated H2S04. A yellow colouration observed in each extract

indicated the presence of flavonoids. The yellow colouration disappeared on standing. Few drops of 1% aluminium solution were added to a portion of each filtrate. A yellow colouration was observed indicating the presence of flavonoids. A portion of the powdered plant sample was in each case heated with 10 ml of ethyl acetate over a steam bath for 3 min. The mixture was filtered and 4 ml of the filtrate was shaken with 1 ml of dilute ammonia solution. A yellow colouration was observed indicating a positive test for flavonoids. Test for steriods: Two ml of acetic anhydride was added to 0.5 g ethanolic extract of each sample with 2 ml H2S04. The colour changed from violet to blue or green in some samples indicating the presence of steroids.

2.5.5 Test for terpenoids: Five ml of each extract was mixed in 2 ml of chloroform, and concentrated H2S04 (3 ml) was carefully added to form a layer. A reddish brown colouration of the inter face was formed to show positive results for the presence of terpenoids.

3. Results

Studies on utilization of medicinal plants by the community were conducted in 12 villages around Mount Klabat of North Minahasa. A total of six villages were located in the district Dimembe, three villages in district Airmadidi and three villages in the district Kauditan. Surveys and identification of medicinal plants were done by interviewing native people recommended by village leaders on the research site. The six villages in the districts Dimembe are Matungkas, Laikit, Dimembe, Warukapas, Tatelu, Wasian and Klabat. Three villages in district Airmadidi are Sukur, Saroinsong and Airmadidi. Three villages in the district Kauditan are Tumaluntung, Treman and Kauditan (Figure 1).



(Source: https://www.google.co.id/maps.com)

Fig 1: Locations of three studies in three district around Mount Klabat, North Minahasa. 1. District of Dimembe, 2. District of Airmadidi and 3. District of Kauditan

Table 1: Botanical and Phytochemicals Constituents of Medicinal Plants in Minahasa Utara

No	Local Name	Scientific Name	Ailments	Plant parts used for medicinal	Ethnomedical uses reported	The content ofPhytochemicals*)
1	Mengkudu hutan	Morinda bracteata Rubiaceae	Malaria, hypertension	Fruitandleaves	Five strands Leaves boiled and then drunk	A++, F+, S ++ T+, St++
2	Pohon beringin	Ficus minahasae	Pregnancy and maternity	All parts ofthe plant	Boiled and drunk	A++, F++, Tn++, St++
3	Sirih	Moraceae Piper betel Piperaceae	Respiratory pain, antibacterials	Leaves	Boiledwaterand then drinkthe rest of thestew	A++, F++, Tr++, St++
4	Mangga hutan	Mangifera sp Anacaediaceae	Malaria	Leaves	Leavesboiled, drink boiledwaterremainder	A++, F+, S ++ T+, St++
5	Pangi	Pangium edule Flacourtiaceae	Kidney, Liver, Hypertensi, shortness of breath	Roots and fruits	Rootsare notboileduntil boilingand then drunk	A++, F+, S++, Tr++
6	Pisang goroho	Musa sp. Musaceae	Respiratory, skin, kidney	Leaves	Poundedthen appliedon the wound(leaves). Boiledforkidney	T++, S++, F++, A+
7	Pisang hutan	Musa acuminata Musaceae	Skin, anthelmintic	Leaves	Boiledwaterand then drinkthe rest of thestew	T++, S++, F+, A+
8	Pondang	Pandanus sp. Pandanaceae	The antidote to the poison, anthelmintic, Liver, kidney, cancer, Hypertensi	Leaves	Boiledwaterand then drinkthe rest of thestew	S++, T++, F++
9	Rotan	Calamus sp. Arecaceae	Kidney, Skin	Leaves	Boiled and drunk water leftover stew. For finely ground leather and smeared on the itch because the fungus.	T++, S++, F+, A+
10	Rambutan Hutan	Nephelium sp Sapindaceae.	Malaria	Leaves	Leavesboiled, drink boiledwaterremainder	A++, F++, S++ T+, St++
11	Seho	Arenga pinnata Arecaceae	Headache, Malaria, Tuberculosis	Leaves	Leavesboiled, drink boiledwaterremainder	A++, F++, Tn++
12	Sesewanua	Clerodendron serratum Verbenaceae	Skin, fever, digestive	Leaves	Leavesplaced on theheadafterbrootssmoked withwoodfire(fever)	T++, S++, F++, A++
13	Tagalolo	Ficus septica Moraceae	Malaria	bark	The bark isboiled and thendrink the water	T++, F++, A+
14	Ubi bete	Remusatia vivipara Araceae	Cancer	tuber	Tubersboiledand eaten	S++, T++, F++
15	Benalu mangga	Loranthus sp Loranthaceae	Cancer and tumors		Stemboiled, the water is drunk	F++, A++, Tr++
16	Kamiri	Eleurites moluccana Euphorbiaceae	Cancer	Batang dan leaves dan roots	Stems, leavesandrootsboiled, thenthe rest of thedrink boiledwater	A++, St++, F++, Tr+
17	Langsat	Lansium minahasae	Malaria, Cancer and tumors	bark, seeds	The bark isboiledand drunk	A++, F++, Tr+, St++
18	Pala	Myristica sp Myristicaceae	headaches, malaria, cancer, women's diseases, tonikum	Stem pith	Stempithleftoverboiledthendrink boiledwater	S++, F++, T++
19	Kayu wale perempuan	*	Broken bones		Woodwalewomen+3 clovesof garlicplusglutinous riceand thenbrought nearthebroken parts.	A++, St++, Tr++
20	Cocor bebek	Kalancoe prinnata Crassulaceae	Boils	Leaves	placed onthe affected partulcers	F++, S++, T++, A+
21	Tumulawak	Curcuma xanthorhiza Roxb Zingiberaceae	Lever, gastritis, diarrhea, flatulence, weariness	Tuber	Boiled beans by using brown sugar and then drunk.	F++, S++, T++, St++, Tr++
22	Sirsak	Annona muricata Annonaceae	Diabetes, gastritis, hypertension	Leaves, barks, ovary	diabetes Boiled withwater ina frying pantillalmostboiling, andpray. onlyonedrink.used15pieces ofleaves. ulcer Take3 cupswater, stemwidth of3 fingersanda length of 10cm, thenwashthe outer skinandprovidea small skilletcontinue to pray. waterinputand stemsintoa pan,then heatuntil the remaining1 cup, put into a glass, cool, prayinganddrinking. hypertension will poached fruits soursop with 1 cup of water and drink.	S++, T++, A++, Tr++
23	Goraka	Zingiber	Cold, headaches,	Tuber	Boiledwithpalm sugar.	F++, S++, T++,

	1					
		officinale Zingiberaceae	sprains		-Colds: 3glasses of watercoupledwithgingerandpalm sugarHeadache: 1 cupof waterplusgingerandpalm sugartaken 3times a day -Sprains: gratedgingerplussalt to tasteandstick to thejoint.	
24	daun turi	Sesbania grandiflora	headaches headaches	Leaves	turileavestieda clothonhis head.	F+++, S++, T++
25	Mayana	Solenostemon scutellarioidos	Durability body	Leaves	Pulverized/crushedand thensqueezed the wateranddrunk. Thenboiledwater is drunk	A+++, S+++, F+++, T++
26	Blakama	Ocimum sanctum Lamiaceae	Lower the heat a child	Leaves	leavesmixedwithcoconut oilthen compressedinthe child's forehead.	F+++, S+++, T++, A+
27	Pinahong	Anredera cordifolia	Broken bones	Leaves	boilingwater, cool and drink	F++, S+++, T++
28	Kaca beling	Stroblanthes crispus	Leaves	Sakit pinggang	Leavesboiledin waterto tasteand drink(for coughs) Crushed(mashed) then compressedat thewaistpain	F+++, S++, T+, A+
29	Bawang kayu	Allium odorum	Leaves	Menurunkan panas/demam	leaves, kneaded, mixedwithcoconut oil, then pasteon the forehead	S+++, F++, T++, A+
30	Kumis kucing	Orthosiphon aristatus	lumbago	Leaves	Leaves mashed, squeeze the juiceanddrink immediately	F+++, S++, T++
31	Pisang sepatu	Musa sp	Lower the heat and fever	shoots	shootsgraba bananaleavesand then pasteon the forehead/stomach	T+++, S++, F++
32	Kayu lawang	Cinnamomum cililawan BI	abdominal pain	stem	tookthe bark, boiled, and thendrink the water	A ++
33	daun tebal	Premna oblongifolia Merr	Lower the heat and fever	Leaves	takeleaves, puree, thentacked onforehead	S+++, T++, F++
34	Jambu biji	Psidum quajava	Diare	Leaves	Leaveswashedandeaten raw	T+++, S++, F+++
35	daun kenop	Gompherna globusa	Sores, itching,	Leaves	Leaveswashed, crushed and thenapplied	T+++, F++, T+, A+
36	daun gedi	Abelmochus mamihot	Leaves	maag	Leavesboiledanddrunk the water	S+++, T++, F+++
37	Matatekel	Senna allata L.	itching	Leaves	Takefreshleavesarestillgreenand thenrubbed intoparts bodyitch To drycontent ofLeavesTaken, pulverized andthendrink the waterSqueezed	A++, F++, S++
38	Kuda kuda	Centella asiatica (L.) Urban	Diabetes	Leaves	Leaves(Centella asiatica) is addedwith leavesof Andrographispaniculata, leavesof redmalacai(Jatropha gossypipolia), andleavesof shamanchildren(Phyllanthus niruri), all of themput togetherand thenboiled, filtered and drunk. Decoctiondregscan be usedtohealwoundsis by waydiosengthenstampedonthesugarwoundpain sufferers	F+++, A+++, T+++, St+++

Description:

Medicinal plant specimens obtained in each location were collected in biology laboratory, State University of Manado. From the tests, it is known that the medicinal plant contains alkaloids, flavonoids, saponins, tannins, steroids and triterpenoids with different intensities content (Table 1).

In terms of habitus, medicinal plant species are grouped into six types: herbaceous, lianas, shrubs, trees, and bamboo habitus. The most abundant habitus with the highest number ofspecies of medicinal plants are herbaceous trees later, while habitus shrubs found only one type of plant (Figure 2).

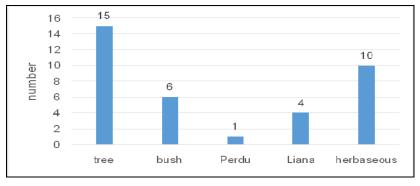


Fig 2: Diagram of plant habitus.

^{*} A= Alkaloid, F = Flavonoid, Sn = Saponin, St = Streroid, T = Tanin Tr = triterpenoid

^{+ =} indicates presence of phytochemicals and - = indicates absence of phytochemicals. +++ = shows high concentration. ++ = shows moderate concentration

Based on parts of plant used, medicinal plants were classified into 10 groups: seeds, leaves, roots, stems, bark, fruit, pith, bark, buds, roots, fruit, and complete plants. Most parts of the

plant used as raw material for medicine is the leaf (22 species of medicinal plants) (Figure 3).

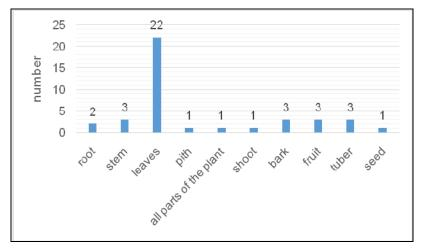


Fig 3: The part of the plants used as raw material for medicine

Based on the information from the society, the kind of plants existing drugs can be grouped into 16 types of diseases. From the number of plant medicine, treated disease groups were cancer, skin and malaria. On the other hand, the plants were used for maternity and pregnancy only in a small number (Figure 4).

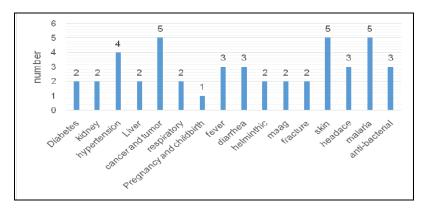


Fig 4: The utilization of of medicinal plants is based on the type of disease

4. Discussion

Geographically,North Minahasa is located between 124°40'38.39"E to 125°15'15.53"E and 1°17'51.93"N to 1°56'41.03"N ((http://www.minutkab.go.id). North Minahasa tends to have dry tropical climates during May to October and wet season during November to April. The average temperature ranges from 28 to 31°C and 27-30° C in the coastal and residential area, respectively. This climate condition is one of the reason why North Minahasa regency has a fertile area and potentially great for the development of production center of food crops, horticulture, plantation and forestry (Whitemore et.al. 1989).

North Minahasa people still use medicinal plants to treat various types of diseases. However, public knowledge about medicinal plants has not been passed thoroughly to younger generations. Knowledge of medicinal plants and how to use it can only be found in residents who age more than 50 years old (Sumampouw and Mokosuli, 2015). Some species of medicinal plants are already planted in the residents' yards but without regular maintenance. The rate of medicinal plants utilization is 65%, showing that the pople still largely depend on nature. Medicinal plants are generally administered to

people in need without asking for a fee as reward for the giver (Mahahani et.al. 2016).

Mostly, the part of the plant that is used as raw materials for medicine is the leaves. Initially, ancient people of North Minahasa use the leaves based on indigenous knowledge and trial and error (Sumampouw and Mokosuli, 2015; Mokosuli, 2008). Leaves are the organ that plays a role in the process of photosynthesis. Thus, the cells in the leaf tissue have a lot of raw materials for the formation of secondary metabolites that can have a potency to treat diseases. Therefore, the medicinal properties of plants known to the public were based on experience and heritage from generation to generation. In addition to the leaves, people also used other plant organs, i.e. bark, roots and tubers (Mokosuli, 2008; Simbala, 2007).

As the mountain slope has wet tropical climate, most of the plants that grow in North Minahasa around Mount Klabat have the habitus type of trees, herbs and lianas. Therefore, many traditional medicinal plants were indeed tree and herbaceous species. The method of usage of the pant parts as a medicinal ingredient is predominantly by stewing. In addition to that, people also extracted the plants by means of ground and making ointments (Simbala, 2007; Mahahani

et.al. 2016). Stewing at a high temperature may deactivate the active compounds in medicinal plants, thus reducing their pharmacological effects (Mokosuli, 2008). The medicinal plants can be utilized for treating the prevalent degenerative diseases, infectious diseases and diseases caused by metabolic disorders (Repi et. al. 2013). We found that many types of plant have been used for the treatment of malaria, yet the malaria prevalence in North Minahasa is lower than the average prevalence for the region of North Sulawesi. Malaria was once a lethal and debilitating disease in this area during 1940s, so people know a lot of plants that can be used as a source of malaria drug (Worang et. al. 2013).

Physiological and pharmacological properties of the plant are caused by the contents of the active chemical compounds which is generally a result of secondary metabolism of plants (Wadood et. al. 2013; Ilodibia et. al. 2015). Secondary metabolism, among others, is known to produce phenols and phenolic acids, fenilprofanoid, tannins, flavonoids and flavonols, triterpenoids, steroids, saponins, and the other nitrogen compounds such as alkaloids (Simbala, 2009). Alkaloids have been known to have antihypertensive and antidiabetic effect (Ilodibia et. al. 2015; Tchimene et. al. 2015). In this study, the plants used to treat high blood pressure is the avocado (Persea gratissima Gaertn), parasites Langsa (Loranthus sp), gedi (Abelmoschus moschatus), Pisang goroho (Musa sp), and Sirsak (Annona squamosa L), while herbs used to treat diabetes mellitus is ginger (Zingiber officinale Rosc) and jambolang (Eugenia cumini Merr). All of the above plants are positive for alkaloids. It can be estimated that the compounds that can treat high blood pressure can be found on the avocado, Benalu Langsa, gedi, Pisang goroho and Sirsak; while the compounds that are active against diabetes mellitus are found in ginger and jambolang. However, more research is needed to enquire this. According to Sakong et al., 2011, tannins and flavonoids have antioxidant activity and may inhibit HeLa and Raji cell lymphoma. Flavonoids are also active as antitumor hypo-allergenic, hepato-protective, cardioprotective and have an antioxidant property (Markham, 1988). Class of triterpenoids can be used as an anti-bacterial (James and Dubery, 2009), anticancer, and to treat wounds and inflammation (Cai et al., 2008). According to Wadood et. al. (2013), triterpenoida is a compound that is active against pecks snakes, diabetes, liver damage, skin disorders and fungi. Triterpenoids have the effect of treatment against malaria. According to Fransworth, (2006) saponins can reduce the risk of atherosclerosis due to its ability to bind cholesterol.

5. Conclusion

From these results, it was found that 38 species of plants were used actively by the public in 12 villages in three districts around the mountain Klabat in North Minahasa. Parts of plants used for medicinal are the leaves, roots, bark, fruit, seeds, pith and all parts of the plant. The dominant habitus of the medicinal plants are trees and herbaceous. Mostly, people use the medicinal plantsby stewing and making ointment. We found16 types of diseases that have been treated using using medicinal plants. The dominant phytochemicals are flavonoids, alkaloids, saponins, tannins, steroids and triterpenoids.

6. Acknowledgements

This research is part of a research grant Fundamental 2015. We thank the Directorate of Research and Community Service, the Ministry of Research and Technology that has funded this research.

7. References

- Cai W, Kerner ZJ, Hong H, Sun J. Targeted Cancer Therapy with Tumor Necrosis Factor-Alpha. Biochemistry Insights. 2008; 1:5-21
- Farnsworth NR. Biological and Phytochemical Screening of Plants. J. Pharm. Sci. 2006, 55.
- Harborne JB. Metode Fitokimia Penuntun Cara Modern menganalisis Tumbuhan, Edisi kedua, Hal 5, 69-76,diterjemahkan oleh Kosasih Admawinata dan Iwang Soedira, ITB Press, Bandung, 1996.
- Ilodibia CV, Ezeja IJ, Akachukwu EE, Chukwuma MU, Egboka TP, Emeka AN. Phytochemical Screening and Antimicrobial Effects of Aqueous and Ethanol Leaf and Stem Extracts of Gongronema latifolium Benth. Research Journal of Botany. 2015; 10(2):50-60, DOI: 10.3923/rjb.2015.50.60
- James JT, Dubery IA. Pentacyclic Triterpenoids from the Medicinal Herb, *Centella asiatica* (L.) Urban. Molecules, 2009; 14:3922-3941; doi:10.3390/molecules14103922
- Kong Jin-Ming, GOH Ngoh-Khang, CHIA Lian-Sai, CHIA Tet-Fatt. Recent advances in traditional plant drugs and orchids. *Acta Pharmacol Sin.* Jan. 2003; 24(1):7-21
- Mamahani AF, Simbala HE, Saroyo. Etnobotani tumbuhan obat masyarakat subetnis tonsawang di kabupaten minahasa tenggara provinsi sulawesi utara. Pharmacon. *Jurnal Ilmiah Farmasi – UNSRAT*. 2016; 5:2. MEI ISSN 2302 – 2493
- 8. Markham KR. Cara Mengidentifikasi Flavonoid, diterjemahkan oleh Kosasih Padmawinata, 15, Penerbit ITB, Bandung, 1988.
- 9. Mokosuli YS. Aktivitas antikanker dan antioksidan ekstrak kulit batang Langsat (*Lansium domesticum* L.) [Tesis]. Institut Pertanian Bogor, 2008.
- 10. Repi RA, Mokosuli YS, Ngangi J, Sumampouw HM. Hepatoprotective Activity Combination Between *Morinda Citrifolia* Linn (Mengkudu) Extract And Virgin Coconut Oil (VCO). Journal of Biology, Agriculture and Healthcare, 2013; 3(13):160-166.
- 11. Sumampuw HM, Mokosuli YS, Rompas HD. Aktivitas antihiperlipidemia ekstrak gedi batang merah. [Laporan Penelitian]. Litabsmas Dikti Kemenristek Dikti, 2014.
- 12. Simbala HEI. Keanekaragaman floristik dan pemanfaatannya sebagai tumbuhan obat di Kawasan Konservasi II Taman Nasional Bogani Nani Wartabone (Kabupaten Bolaang Mongondow Sulawesi Utara). Disertasi. Sekolah Pascasarjana IPB. Bogor, 2007.
- 13. Simbala HEI. Analisis Senyawa Alkaloid beberapa Jenis Tumbuhan Obat sebagai Bahan Aktif Fitofarmaka. Pacific Journal (Online). 2009; 1(4):489-494.
- 14. Sakong P, Khampitak T, Cha'on U, Pinitsoontorn C, Sriboonlue P, Yoongvanit P et al. Antioxidant activity and bioactive phytochemical contents of traditional medicinal plants in northeast Thailand. Journal of Medicinal Plants Research. 2011; 5(31)6822-6831.
- 15. Samuel SAJ, Kalusalingam A, Chellappan DH, Gopinath R, Radhamani S, Husain S et al. Ethnomedical survey of plants used by the Orang Asli in Kampung Bawong, Perak, West Malaysia. Journal of Ethnobiology and Ethnomedicine. 2010; 6:5:2-6.
- Tchimene MK, Okoli CO, Iwu MI. Antidiabetic property of some Nigerian medicinal plants. 2016; 10(11):139-

148

- 17. Wadood A, Ghufran M, Jamal SB, Naeem M1, Khan A, Ghaffar R *et al.* Phytochemical Analysis of Medicinal Plants Occurring in Local Area of Mardan. *Biochem Anal Biochem*, 2013; 2:4 http://dx.doi.org/10.4172/2161-1009.1000144
- Whitmore TC, Tantra IGM. Tree Flora of Indonesia, Checklist For Sulawesi. Bogor: Agency for Research and Development Forest Research and Development Center Bogor. Indonesia, 1989.
- 19. Zuhud EAM, Sambas B, Rinekso S, Ekarelawan dan Erna S. Perkembangan dan Program Penelitian Tumbuhan Obat di Indonesia. *Prosiding*, Seminar Pelestarian Pemanfaatan Keanekaragaman Tumbuhan Obat Hutan Tropika Indonesia. Fahutan IPB dan LATIN. Bogor, 1994.