# Characteristics of fatty acids, in local minahasa pigs, north Sulawesi

by Ellen Hettie Adil, Revolson Alexius Mege And Mokosuli Yermia Semuel

**Submission date:** 05-Aug-2019 06:59AM (UTC-0500)

Submission ID: 1157802943 File name: IJVSAH.pdf (492.55K)

Word count: 2074

Character count: 10929



#### International Journal of Veterinary Sciences and Animal Husbandry



ISSN: 2456-2912 VET 2018; 3(3): 04-07 © 2018 VET www.veterinarypaper.com Received: 02-03-2018 Accepted: 03-04-2018

#### Ellen Hettie Adil Department of Biology Biological Studies Program, State University of Manado, Indonesia

Revolson Alexius Mege Department of Biology Biological Studies Program, State University of Manado, Indonesia

Mokosuli Yermia Samuel Laboratory of bioactivity and Molecular Biology Department of Biology, State University of Manado, Indonesia

### Characteristics of fatty acids, in local minahasa pigs, north Sulawesi

#### Ellen Hettie Adil, Revolson Alexius Mege and Mokosuli Yermia Samuel

#### Abstract

Has conducted research that aims to get the content of proximate and fatty acid profiles of local pork Minahasa. The results showed that the carbohydrate content of local pork abdominal fat was 9.26%; protein content of 14.27% and 47.58% fat content. The highest fatty acid content is oleic fatty acid (50.12%), followed by 14.45% palmitic fatty acid, stearic 14.25% and 9.25% linoleic. Arakidat fatty acids (3.16%), Palmioleat (3.12%), myristic (2.1%) and lauric (0.75%). Based on the amount of carbon it is found one chain fatty acids are lauric, 3 medium chain fatty acid) is miritrat, palmioleat and palmitate; 4 long chain fatty acid is oleic, linoleic, stearic and arakidat. Judging from the types of saturated fatty acids and unsaturated, the local pork abdominal fat gained 4 saturated fatty acids (lauric, myristic, palmitic and stearic) and unsaturated fatty acids 4 (palmioleat, linoleic, oleic and arakidat).

Keywords: Local Pig, Minahasa, fatty acids

#### Introduction 11

Indonesia has five of the eight species of wild pigs in the world (Rothschild et al., 2011) [12]. Local pork in Indonesia, among others, local pork hobo, Krawang local pork, local pork Nias and local pork and pork ground Toraja local Minahasa (Devantoro et al, 2015) [2]. The diversity of wild pigs in Indonesia evidenced by the discovery of four different alleles and is the highest number of alleles mitochondria have been found (Choi et al. 2014) [1]. Local pig Minahasa is part of the eight sub-species of Sulawesi local pig (Sus celebensis). Pigs are cultivated by the Minahasa community consisted of local pork and pig races, especially race "banpres" (Mege and Mokosuli, 2017) [6]. In a large-scale pig farmer community prefer the race because of large body size so as to provide meat in quantities greater than local pork Minahasa smaller size. Food or feed the pig races are generally in the form of processed pellet mill while the local pig breeding on a small scale because the feed used by farmers are tubers, corn, bran (Konga) rice etc. are generally derived from nature. In biochemistry, animal feed will affect the metabolism of proteins, carbohydrates and lipids organisms (Nelson and Cox, 2005) [10]. Thus the composition or lipid profile local pork and pork can theoretically different races so interesting study because of the case or the incidence of disease caused by hyperlipidemia in Minahasa is currently quite high (Mokosuli et al. 2017) [7].

The proximate analysis and analysis of the content of the fatty acid composition of local pork is very rarely done in Indonesia because the majority of people in Indonesia do not eat pork for Muslims. However some sub-ethnic in Indonesia who do not embrace Islam makes pigs as the main source of meat. Thus still very little or no research publications proximate content and fatty acid composition of local pork in Indonesia, more specifically the local pig Minahasa. This study aimed to obtain the composition of protein, carbohydrate and lipid local pigs total adipose tissue Minahasa and get the composition of fatty acids.

#### Materials and methods Samples

Pork samples obtained from the Village Ratahan Likupang Southeast Minahasa Regency and North Minahasa Regency. Network abdomen and thighs local pork used in the stage of proximate analysis and analysis of fat content.

#### Correspondence Ellen Hettie Adil Department of Biology Biological Studies Program, State University of Manado, Indonesia

#### Proximate analysis

Local pig proximate analysis using method SNI. Content of Carbohydrates were analyzed by methods SNI 01-2891-1992 item 9, Fat method SNI 01-2891-1992 items 8.1 and carbohydrates with methods SNI 01-2891-1992 item 5.5.

#### **Analysis of Fatty Acid Content**

Tools used: GC with autosampler using the machine. Separation is done in a column DB1-MS Restech, 30m x 0:25 mm ID, 0:25 μm, with a stationary phase polymethyl xiloxan, injector temperature 230oC, column temperature of 70 °C and raised to 300oC with 10oC rise / min flow rate of 1.15 mL / min. Helium gas mobile phase. MS detector used is Multifier Electron Detector (EMD) 70 MeV.

Analysis of short-chain fatty acids using gas chromatography according to the method. minahasa local pork abdominal tissue is cut into small pieces, melted at a temperature of 90 0 C to 1000C for 1-1.5 hours in an oven. Lemakyang had melted filtered with flannel, added anhydrous Na2SO4 and then centrifuged at 3000 rpm for 20 minutes. Didekanter oil

layer, filtered with Whatman paper placed anhydrous Na2SO4. The solution was stored in cupboards ice at -20 0C in a test tube rolling. The solution was used for derivatization process. Fatty acid derivatisation aims to transform fatty acids into metal form fatty acid esters (fatty acid methyl ester) using NaOCH3 0.2 N and a solution of BF3. Results derivatisation containing derivatives of fatty acid methyl esters (FAME) is taken and injected into the gas chromatograph system. A total 1µL supernatant was injected into a gas chromatograph-mass spectrometry, replication is performed 3 times (Rohman *et al*, 2012) [11].

#### Results and discussion

#### Proximate analysis

Abdominal fat is used for the local pig proximate analysis and fatty acid content. Carbohydrate, protein and fat to do with the method of SNI. The results of the analysis of carbohydrate content of local pork abdominal fat was 9.26%; protein content of 14.27% and 47.58% fat content (Figure 1).

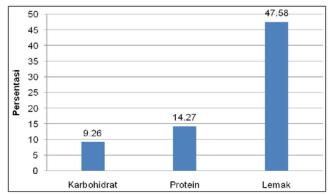


Fig 1: Percentage content of carbohidrat, Protein and Fat Pig Fat Abdomen Local

#### Analysis of fatty acid content

Analysis of fatty acid content, pork fat samples taken using an oven where the temperature and time controlled so that the fat content is maintained. Oven method can also prevent the loss of volatile komponenj contained in lard, yield earned more, simple and relatively cheap because it does not use any synthetic chemicals. Analysis standard fatty acid methyl esters are used in the form of Fatty acid methyl ester (FAME) using gas chromatography mass spectroscopy. Results of analysis of fatty acid content of local pork is shown in Figure 3. The highest fatty acid content is oleic fatty acid (50.12%), followed by 14.45% palmitic fatty acid, stearic 14.25% and

9.25% linoleic. Arakidat fatty acids (3.16%), Palmioleat (3.12%), myristic (2.1%) and lauric (0.75%) (Figure 2).

When viewed from the grouping fatty acid based on the amount of carbon it is found one short chain fatty acids (short chain fatty acid: SCFA) are lauric, 3 medium chain fatty acids (medium chain fatty acid: MCFA) is miritrat, palmioleat and palmitate; 4 long chain fatty acids (long chain fatty acid; LCFA), namely oleic, linoleic, stearic and arakidat. Judging from the types of saturated fatty acids and unsaturated, the local pork abdominal fat gained 4 saturated fatty acids (lauric, myristic, palmitic and stearic) and unsaturated fatty acids 4 (palmioleat, linoleic, oleic and arakidat).

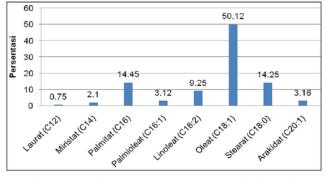


Fig 2: Content (Percent) fatty acids on Abdominal Fat Pig Local

#### International Journal of Veterinary Sciences and Animal Husbandry

The percentage of local pork fatty acid content as compared to wild boar, pig and cow hybrid are shown in Figure 3. The data referred fatty acid content of In the three types of pork highest percentage of fatty acid content is oleic acid, while the cows as a comparison the highest is stearic fatty acids. Oelat fatty acid and stearic fatty acids have the amount of carbon 18 but oleic fatty acids have one double bond so categorized unsaturated fatty acid stearic fatty acids while not having the

double bond thus categorized saturated fatty acids (Nelson and Cox, 2005) <sup>[10]</sup>. For palmitic acid content of the three types of pigs, wild boar has the highest content (19.61%), then the pig hybrids (18.55%) and 14.45% local pork; whereas palmitic acid content in the cow 27.39%. When viewed from the saturated fatty acid content of the highest are cows (66.29%), then the pig (36.92%), pig hybrids (32.66%) and the least in the local pigs (Figure 3).

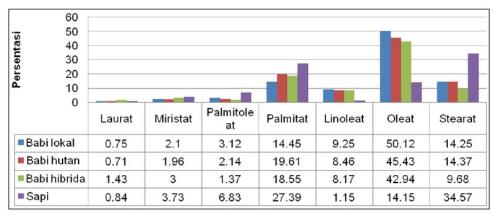


Fig 3: Comparison of Fatty Acid Content in Pigs and Cows

#### Conclusion

#### From these results it can be concluded

- The carbohydrate content of local pork abdominal fat is 9.26%; protein content of 14.27% and 47.58% fat content.
- The highest fatty acid content is oleic fatty acid (50.12%), followed by 14.45% palmitic fatty acid, stearic 14.25% and 9.25% linoleic. Arakidat fatty acids (3.16%), Palmioleat (3.12%), myristic (2.1%) and lauric (0.75%).
- 3. Based on the amount of carbon it is found one short chain fatty acids (short chain fatty acid: SCFA) are lauric, 3 medium chain fatty acids (medium chain fatty acid: MCFA) is miritrat, palmioleat and palmitate; 4 long chain fatty acids (long chain fatty acid; LCFA), namely oleic, linoleic, stearic and arakidat. Judging from the types of saturated fatty acids and unsaturated, the local pork abdominal fat gained 4 saturated fatty acids (lauric, myristic, palmitic and stearic) and unsaturated fatty acids 4 (palmioleat, linoleic, oleic and arakidat).

#### References

- Choi SK, Ji-Eun L, Young-Jun K, Mi-Sook M, Voloshina I, Myslenkov A et al. Genetic structure of wild boar (Sus scrofa) populations from East Asia based on microsatellite loci analyses. BMC Genet. 2014; 15:1-10.
- Dewantoro B, Soewandi P, dan Talib C. Pengembangan Ternak Babi Lokal di Indonesia. Wartazoa. 2015; 25. No. 1 Th. Hlm. 039-046 DOI: http://dx.doi.org/10.14334/wartazoa.v25i1.1127
- Giuffra E, Kijas JMH, Amarger V, Carlborg O, JEON JT, Anderson L. The origin of the domestic pig: Independent domestication and subsequent introgression. Genetics. 2000; 154:1785-1791.
- Hiendleder S, Kaupe B, Wassmuth R, Janke A. Molecular analysis of wild and domestic sheep questions current nomenclature and provides evidence for domestication from two different subspecies. Proc. R. Soc. Lond. B. 2002; 269:893-904.

- Machugh DE, Bradley DG. Livestock genetic origins: goat buck the trend. Proc. Natl. Acad. Sci. USA. 2001; 98:5382-5384.
- Mege RA, Mokosuli YS. DNA Barcoding of local pigs in minahasa, north sulawesi. International Journal of Fauna and Biological Studies. 2017; 4(5):82-87. http://www.faunajournal.com/
- Mokosuli YS, Repi RA, Worang RL. Potential antioxidant and anticancer effect of Apis dorsata Binghami Crude Venom from Minahasa, North Sulawesi. Journal of Entomology and Zoology Studies. 2017; 5(2):112-119. http://www.entomoljournal.com/
- Mokosuli YS, Repi RA. The Characteristics of Bioactive Peptides and Antibacterial Activity of Honey Bee (*Apis nigrocincta* Smith) Venom, Endemic to Sulawesi. Molekul, 2015; 10:2, 2015, 135-144.
- Monziols M, Bonneay M, Davenel A, Kouba M. Comparison of the lipid content and fatty acid composition of intermuscular and subcutaneous adipose tissues in pig carcasses. Meat Science. 2007; 76:54-60.
- Nelson DL, Cox MM. Lehninger Principles of Biochemistry 4<sup>th</sup> edition. W.H. Freeman and Company. New York, 2005.
- Rohman A, Sugeng R, Che Man YB. Characterization of red fruit (Pandanus conoideus Lam) oil. International Food Research Journal. 2012; 19:563-567.
- Rothschild MF, Ruvinsky A, Larson G, Gongora J, Cucchi T, Dobney K et al. The genetics of the pig. 2nd ed. Rothschild MF, Ruvinsky A, editors. London: CAB International, 2011.
- Setiadi B, Mathius dan IW, Sutama KI. Karakteristik sumberdaya babi Gembrong dan alternatif pola konservasinya. Pros. Sem. Nas. Peternakan dan Veteriner. Bogor, 1-2 Desember Puslitbang Peternakan, Bogor. hlm. 1998, 328-337.
- Setiadi B, Priyanto dan Subandriyo D. Karakteristik morfologik dan produktivitas induk babi Peranakan Etawah di daerah sumber bibit Kabupaten Purworejo.

International Journal of Veterinary Sciences and Animal Husbandry

- Pros. Seminar Nasional Kiat Usaha Peternakan. Purwokerto, 23 Agustus. Universitas Jenderal Sudirman, Purwokerto. hlm. 1999, 114- 117.
- Subandryo. Strategi pemanfaatan plasma nuftah babi lokal dan peningkatan mutu genetik babi di Indonesia. Pros. Lokakarya Nasional babi Potong. Bogor, 6 Agustus. Puslitbang Peternakan, Bogor. hlm. 2004, 39-50.
- 16. Troy CS, Machugh DE, Bailey JF, Magee DA, Loftus RT, Cuningham P et al. Genetic evidence for Near-Eastern origins of European cattle. Nature. 2001; 410:1088-1091.

## Characteristics of fatty acids, in local minahasa pigs, north Sulawesi

| ORIGINALITY REPORT |  |                     |                 |                           |  |  |
|--------------------|--|---------------------|-----------------|---------------------------|--|--|
| •                  | 2% ARITY INDEX   | 7% INTERNET SOURCES | 6% PUBLICATIONS | <b>7</b> % STUDENT PAPERS |  |  |
|                    | PRIMARY SOURCES  |                     |                 |                           |  |  |
| 1                  |  | efallyson.com       |                 | 1%                        |  |  |
| 2                  | L Johansson, K Lundström, A Jonsäll. "Effects of RN genotype and silage feed on fat content and fatty acid composition of fresh and cooked pork loin", Meat Science, 2002  Publication |                     |                 |                           |  |  |
| 3                  | www.thie   | eme-connect.de      |                 | 1%                        |  |  |
| 4                  | mysubs.  |                     |                 | 1%                        |  |  |
| 5                  | grasasyaceites.revistas.csic.es Internet Source  |                     |                 | 1%                        |  |  |
| 6                  | www.che  |                     |                 | 1%                        |  |  |
| 7                  | Submitted to Oklahoma State University Student Paper   |                     |                 | 1 %                       |  |  |

Submitted to Higher Education Commission

| 8      | Pakistan Student Paper   | 1% |
|--------|--|----|
| 9      | Submitted to Wageningen University Student Paper   | 1% |
| 10     | Submitted to University of Sheffield Student Paper   | 1% |
| 11     | S Hamdani, N Asstiyani, D Astriany, M Singgih, S Ibrahim. "Isolation and identification of proteolytic bacteria from pig sludge and protease activity determination", IOP Conference Series: Earth and Environmental Science, 2019 Publication | 1% |
| 12     | www.internationaloliveoil.org Internet Source  | 1% |
| 13     | azdoc.site Internet Source   | 1% |
| Evolus | le quotes Off Evolude matches Off  |    |

Exclude quotes Off
Exclude bibliography On

Exclude matches

Off

## Characteristics of fatty acids, in local minahasa pigs, north Sulawesi

| GRADEMARK REPORT |                  |
|------------------|------------------|
| FINAL GRADE      | GENERAL COMMENTS |
| /0               | Instructor       |
|                  |                  |
| PAGE 1           |                  |
| PAGE 2           |                  |
| PAGE 3           |                  |
| PAGE 4           |                  |